Percussion 101 Refresher

American Band College 2013 Presented by Jim Catalano

A Percussionist is....

- A musician that plays it all:
- Battery (Drums)
- Tuned Percussion
 - Timpani
 - Mallet Keyboard Instruments
- Accessory Percussion
- World Percussion

TOTAL PERCUSSION



Percussion Products

Combo

- Drum Sets
- Snare Drums
- Accessories
 - Drumheads
 - Drumsticks
 - Mallets
 - Hardware (Stands)
 - General Accessories
 - Cases, Bags & Covers

- School / Concert
 - Marching Drums
 - Concert Snare Drums
 - Concert Bass Drums
 - Concert Toms
 - Timpani
 - Mallet Instruments
 - Educational Snare Drum & Bell Kits
 - Ethnic Percussion

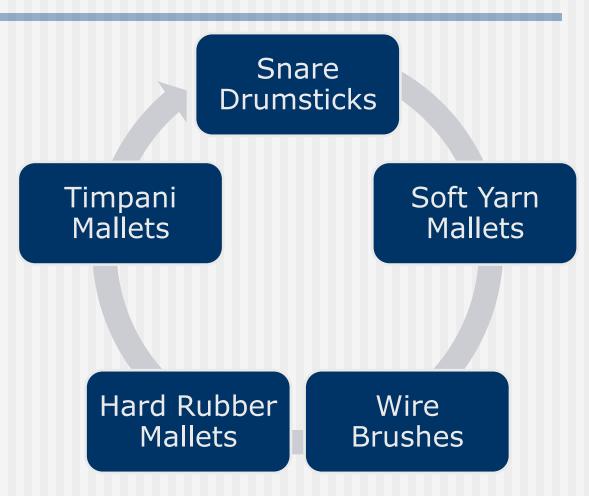
Tools of a Percussionist

- Pencil w/ eraser
- Drum Key
- Dark towel or pad to place on music stand for sticks mallets and accessories
- Pitch Pipe or Tuning Fork Timpani Tuning
- Practice Pad (Rubber or Tunable)
- Mallet Bag
- Sticks & Mallets

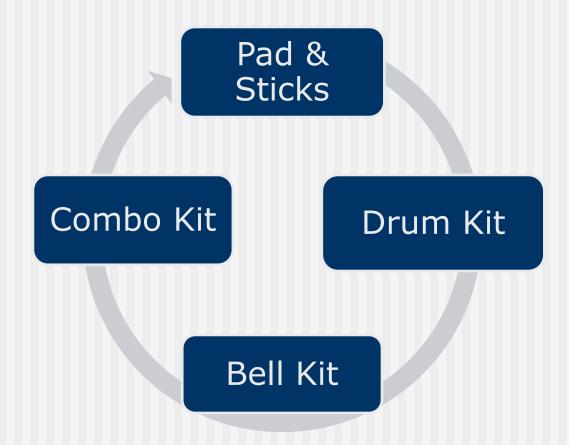
Sticks / Mallets

- Concert Drumsticks (Round bead)
- Drumset Drumsticks (Acorn shaped bead)
- Wire or Nylon Brushes
- Timpani Mallets (General & Staccato)
- Soft Yarn Mallets (Marimba, Vibes, Suspended Cymbal)
- Hard Rubber Mallets (Xylophone, Wood & Temple Blocks)

Percussion Mallet Pack



Educational Percussion



Educational Percussion Kits

Components in Bag / Case	Drum	Bell	Combo Drum/Bell
Snare Drum	Х		Х
2.5 Oct Bells		Х	Х
Snare Stand*	Х		X*
Bell / Pad Stand*		X	X*
Practice Pad	Rubber	Tunable	Tunable
Drumsticks	Х	Х	Х
Mallets		Х	Х


Drum Kit

- Compartmentalized Rolling Bag w/ Pull Handle
- 5x14" Snare Drum
- Rubber Practice Pad
- Stand
- Sticks




Bell Kit

- Compartmentalized Rolling Bag w/ Pull Handle
- 2.5 Oct. Aluminum Bells (F - C) w/ Note Names
- Tunable Practice Pad
- Stand for Bells & Pad
- Sticks, Mallets, Music Rack



Combo Percussion Kit

- Rolling Bag w/ Pull Handle
- 2.5 Oct. Aluminum Bells
 (F C)
- 3.5x13" Snare Drum
- Tunable Practice Pad
- Combination Stand for Snare, Bells & Pad
- Sticks, Mallets, Music Rack



Practice Marimba

- 3 Octaves
- Paduak Bars
- Graduated Bars
- X-Frame Stand
- Rental
- Lightweight
- Portable
- Easy storage

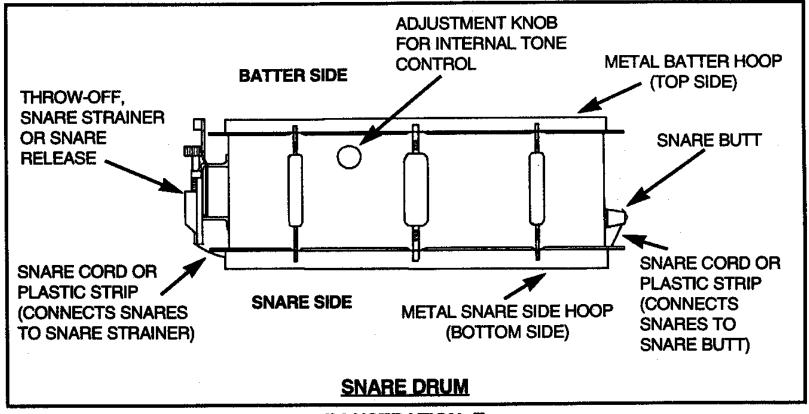


Concert Snare Drums



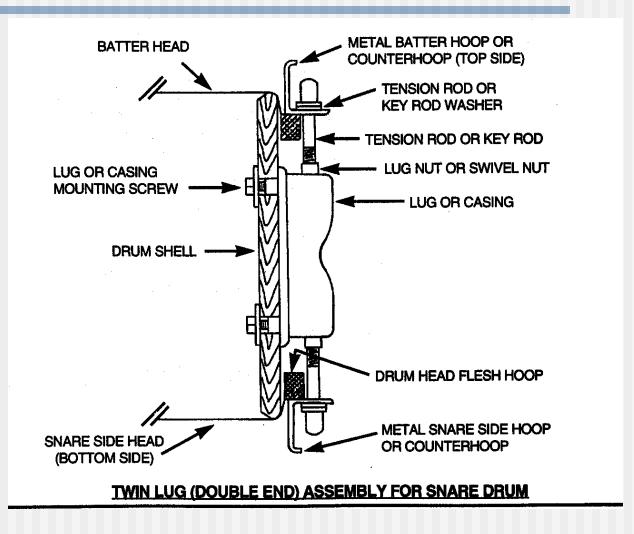
3x13" 5x14" 6.5x14" 8x14"

Snare Drum Diagram



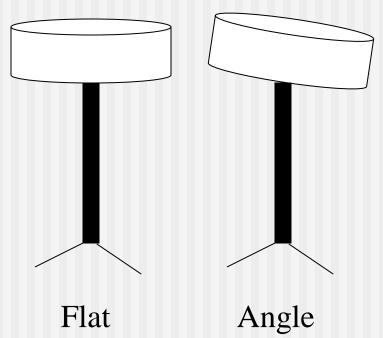
ILLIGTO ATION E

Drum Mechanics



Drum Playing Position

- Position
 - Level / Flat
 - Angled
- Height
 - Waist High
- Extended Height
 Concert snare stand –
 Essential for growing students.

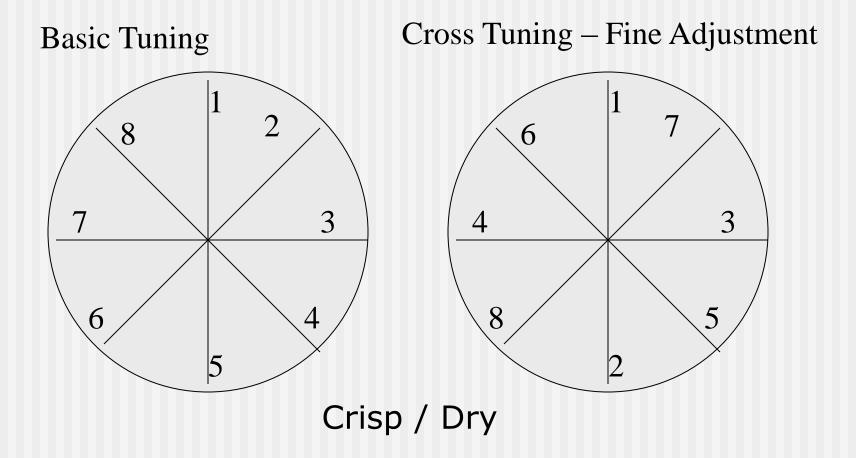


Snare Drum Heads, Sticks

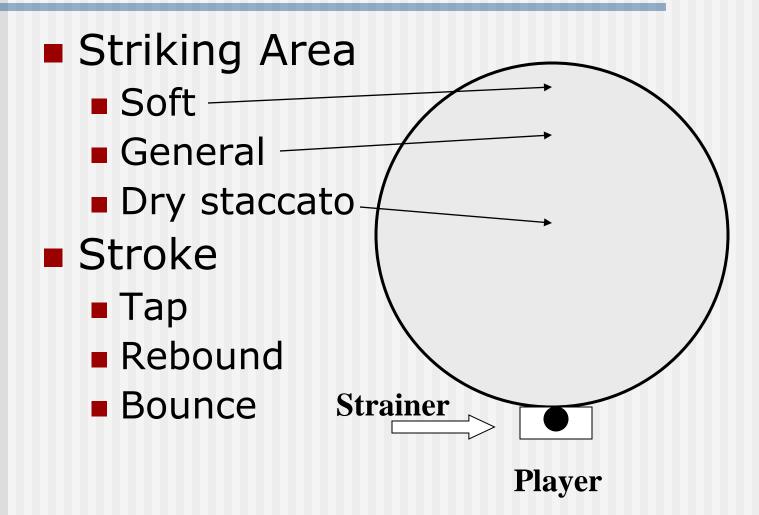
Head Changing

- How to:
- How often:
 - Watch for dents, stretching, clear spots
- Snare Strainer Tension
- Drumsticks (2B, SD1, Barrel shaped bead)
- Wire or Nylon Brushes

Snare Drum Tuning



Snare Drum Playing Area



Snare Drum Grip / Position

Grip

- Traditional (Great for jazz, marching)
- Matched (Universal for all percussion)
- Drum should not be tilted (Not necessary)

Posture

- Back straight & feet slightly spread
- Top of drum height at waist level
- Arms comfortably at side

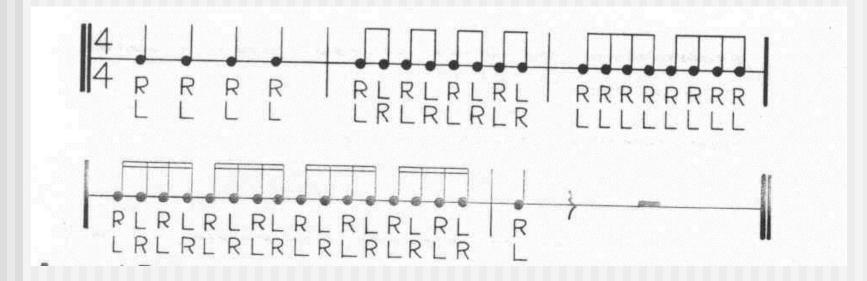
Snare Drum Basics

Tap

Rebound

Buzz (Multiple Bounce)

Foundation



Snare Rudiments


- Tap Patterns
- Roll Patterns
- Flam Patterns
- Diddle Patterns
- Drag Patterns

Slow to fast to slow Soft to loud to soft

Snare Drum


- Rolls
 - Long Open Roll (RRLL)
 - Multiple Bounce (buzz w/ 16th note base)
- Grace Notes
 - Flam
 - Ruff
- Rim Shots (Many types)

Snare Roll Development



RLRL etc. LRLR etc.

Snare Roll Development



Concert Toms

- Single headed
 Melodic pitched
 Tuned in minor 3rds
- Medium range
 - 10", 12", 13", 14"



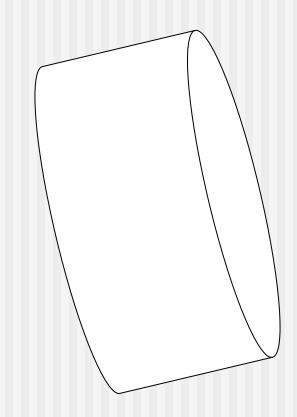
Concert Bass Drum



- Available Sizes
 - 28" Diameter (MS)
 - 32" Diameter (MS)
 - 36" Diameter (HS)
 - 40" Diameter
- Stand
 - Cradle
 - Tilting / Suspended

Bass Drum

- 5% Tilt of bass drum on stand
- Drumhead Selection
 - Ludwig Weather Master Smooth White
 - Fiberskyn III
 Drumheads (Remo)
 - Calf-like, Darker and dryer sound
 - Renaissance
 Drumheads (Remo)



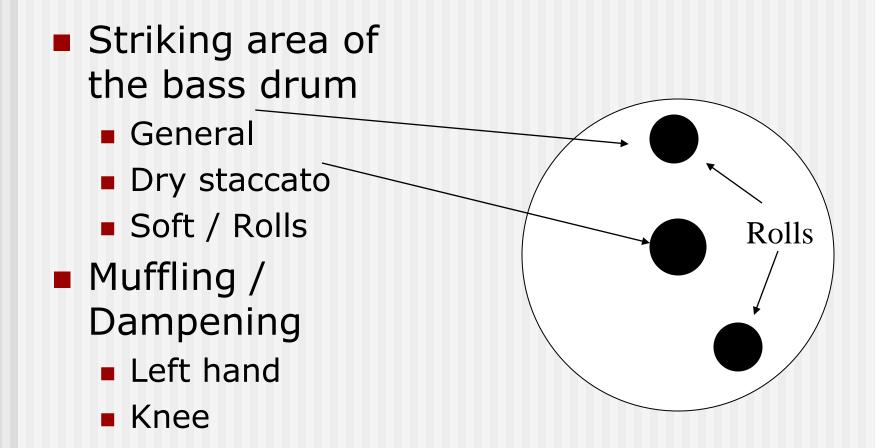
Bass Drum

Tuning

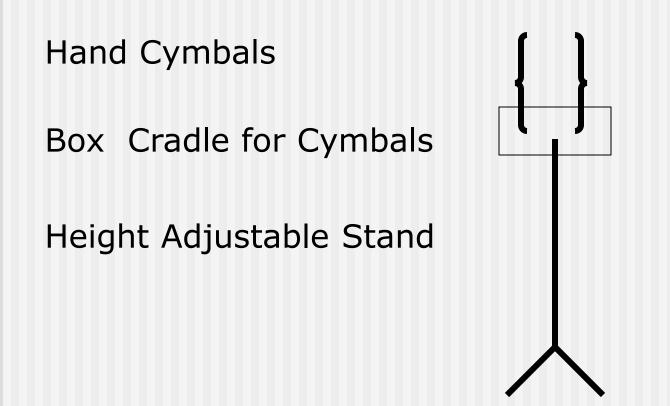
- Low fundamental start loose and work tension up to clear low open sound
- "Boom"
- Mallets
 - Soft (Special applications)
 - Medium (General playing)
 - Rollers (Pair)

Anticipation (Watch the conductor)

Bass Drum



Cymbal Cradle

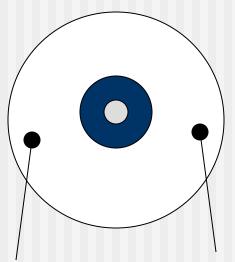


Hand Crash Cymbals


- 18" Medium Weight
- Cymbal cradle on stand
- Straps (pads???)
- Holding position
- Techniques
 - Glance (Flam)
 - Choke
 - Open crash

Suspended Cymbal

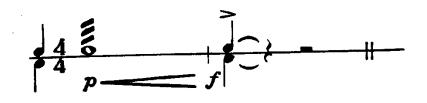
- Light weight 16" or 18"
- Mallet Selection
 - soft to medium yarn or cord
 - No timpani mallets, No Drumsticks, (except ride sound)
- Single stroke
- Roll technique
- Crescendo
- Anticipation
- Dampening



Suspended Cymbal



might be played:

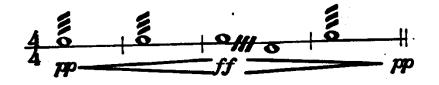


written:

written:




might be played:



Finger Cymbals

Quality of sound Zildjian, Sabian, Holding style Striking technique 90 degree angle Dampening Body Fingers Vibrato

Strike at right angles



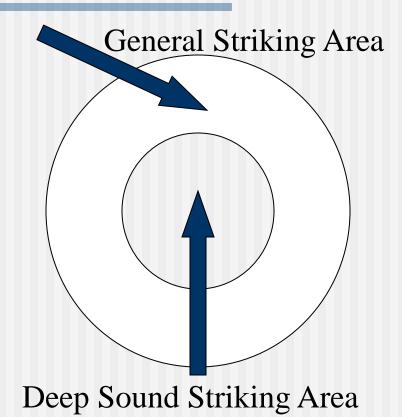
Hold high for projection

Tam Tam / Gong

- Gongs are tuned to a pitch
 Various sizes
- Tam Tam is most common and has no definite pitch
- Tam Tam Stand must be sturdy
- Tam Tam Mallet must have weight

Tam Tam Technique

- Prime the Tam Tam
 - Lightly tap to start metal moving
- Pull Mallet Out of Tam Tam
- Muffling
 - Hands
 - Legs
 - Arms



Tambourine

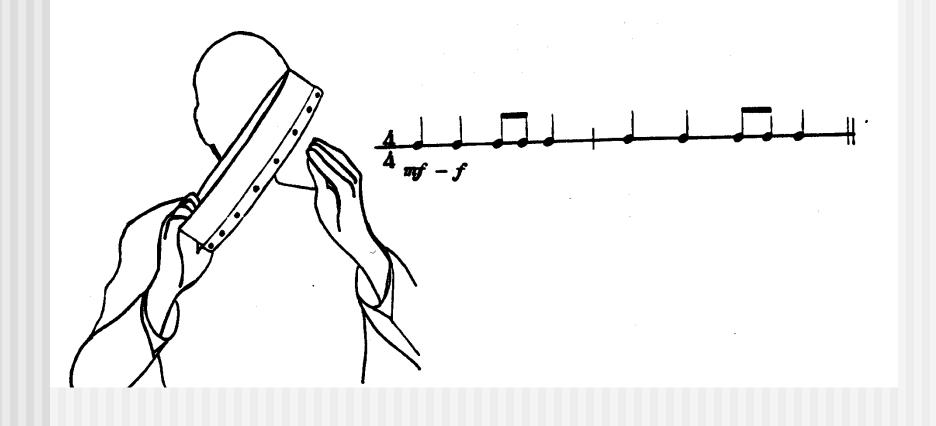
- Туре
 - Headed (Calf or Goat Skin)
 - Headless
- Jingles
 - Single Row
 - Double Row
- Jingle Material
 - Brass, Copper, Silver, Combination, Metal
- Quality Tambourines
 - Black Swamp
 - Grover

Tambourine

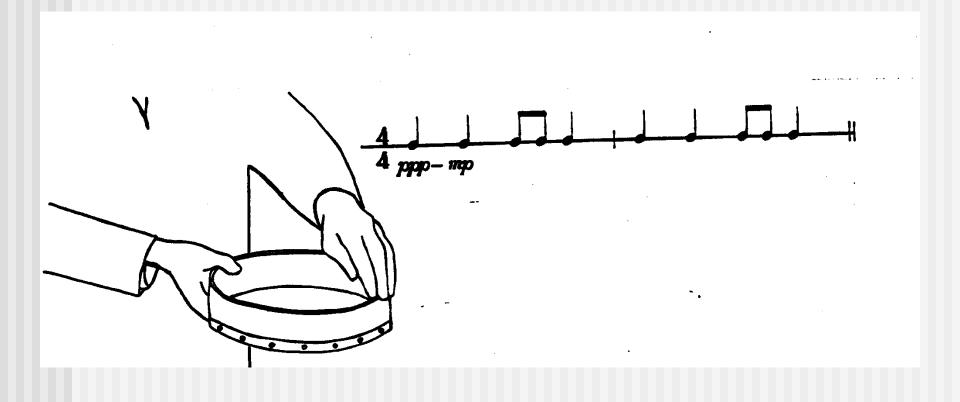
Technique

- Avoid extraneous jingle sounds
- Shake roll
- Crescendo roll
- Thumb roll
- Knee / Fist
- Fingers with one hand
- Fingers with two hands, Tambourine on knee


Slow / Loud Technique




Slow / Soft Technique



Fast / Loud Technique



Fast / Soft Technique

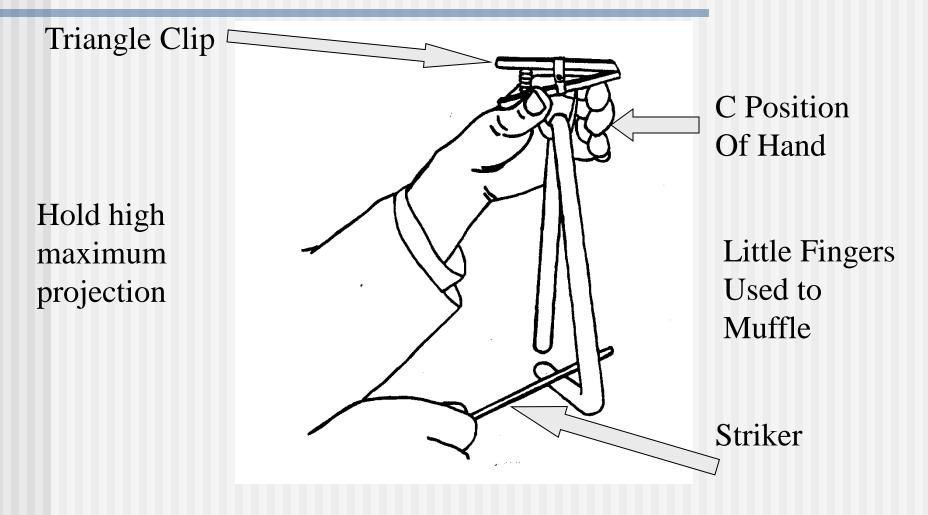


Triangle

Product

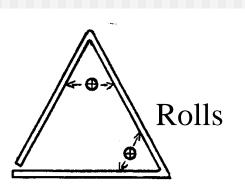
- 4", 6" or 8" Triangle
- Beaters Variety of diameters & weights
- Triangle Clip
- Makers: (Abel, Grover, Black Swamp)
- Holding position
 - In hand
 - On stand

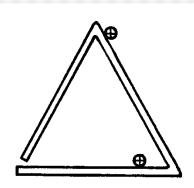
Triangle Holding Position



Triangle

- Striking area
 - Dark sound
 - Bright sound
- Single strokes
- Rolls
 - One handTwo hand
- Muffling



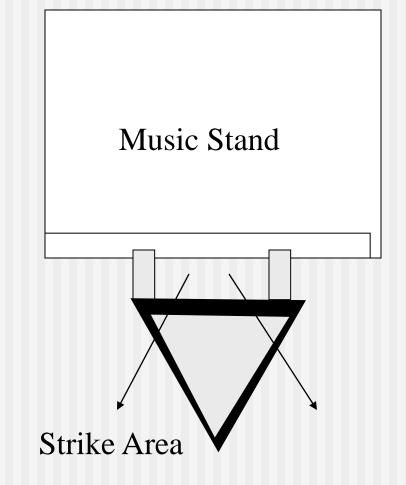


Dark

Bright


Triangle on Music Stand

- Two Beater technique
- Intricate Rhythms
- Fast Rhythms
- Rolls
- MufflingFingers



Wood Blocks

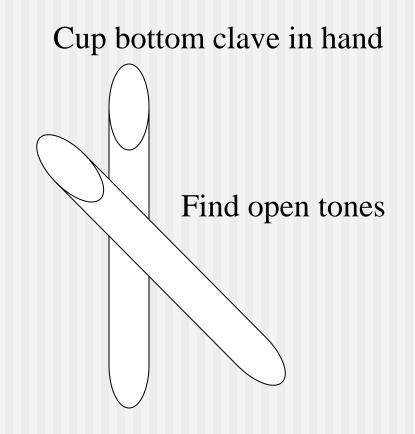
- Wood Block
 - Holding position
 - Hand
 - One Hand
 - Trap Table
 - Two Hands
 - Med to Hard Rubber Mallet
 - Striking area
 - Makers
 - Black Swamp
 - Vaughncraft



Cup Hand Underneath or place on soft padded towel or pad to play with two mallets for fast passages.

Claves / Maracas


- Claves (Rosewood)
 - Holding position
 - Best sound production
- Maracas
 - Technique
 - Rolls



Castanets

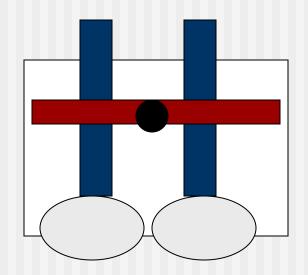
- Types
 - Hand for dancers, not percussion
 - Paddle general performance
 - Machine logistical time factor
- Made from Plastic, Rosewood, Ebony
- Technique
 - Need Chair to rest knee
- Makers
 - Black Swamp
 - Grover

Fast / Loud Technique



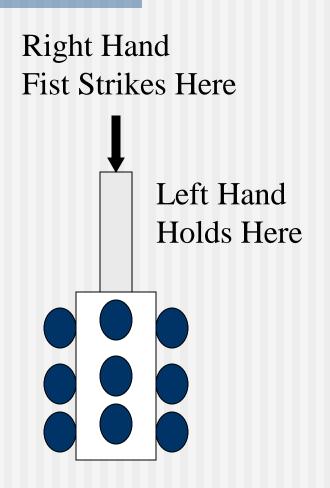
Machine Castanets

- Castanet Pair
 Mounted on a
 Block
- Use two fingers grouped together to play more intricate, faster and accurate rhythms



Sleigh Bells

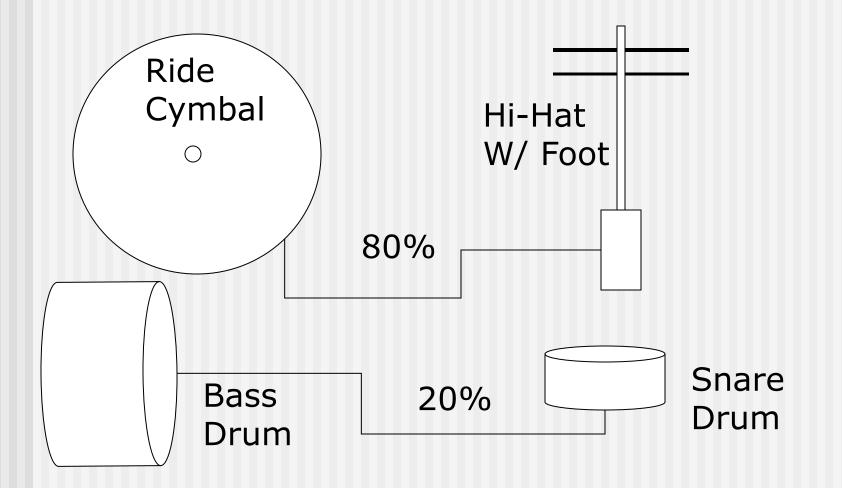
- Hold in left hand with handle up and bells facing to the ground
- Strike the handle of the bells with fist of the right hand



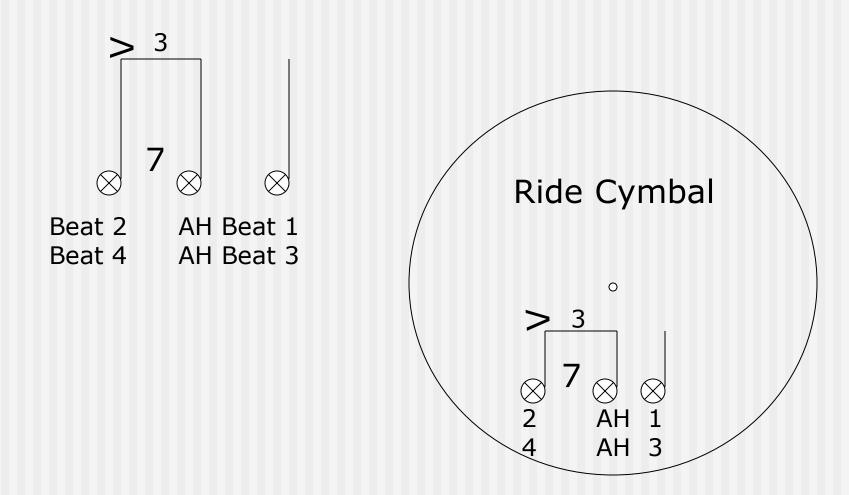
Percussion Accessories

- Vibra-Slap
- Guiro
- Slap stick
- Cabasa / Afuce
- Shakers

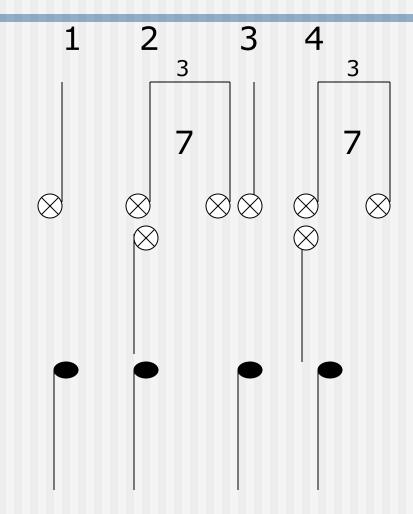
Jazz on the Drum Set



Swing Beat



Jazz Beats

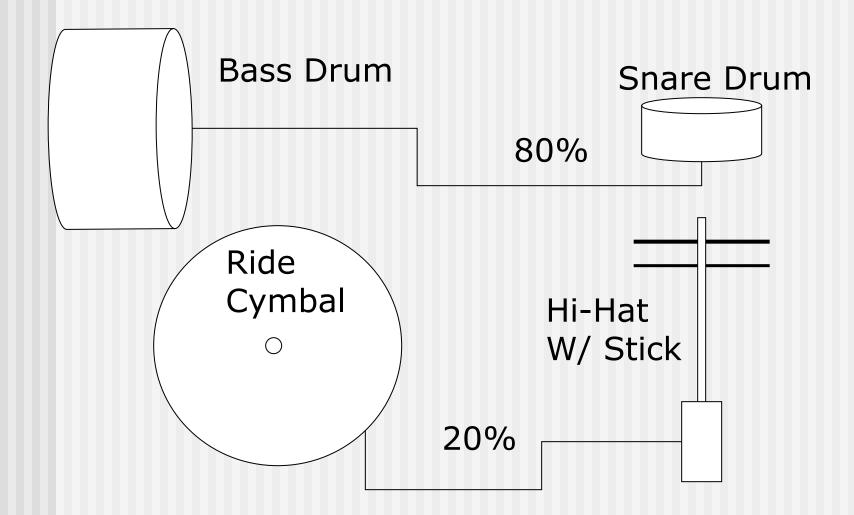


Ride Cymbal Pattern

Hi-Hat w/ Foot

Light Bass Drum "Feathering"

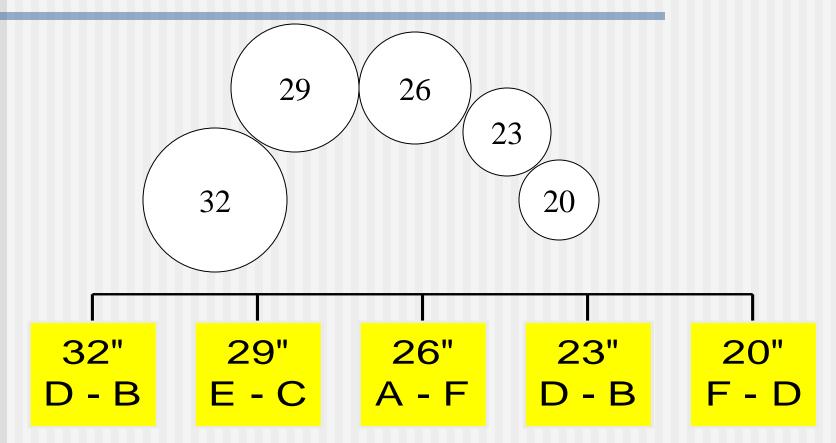
Rock on the Drum Set



Timpani



Timpani Tuning Range



Timpani Parts



Timp Bowls

- Polished Copper

 Bright tone and great projection

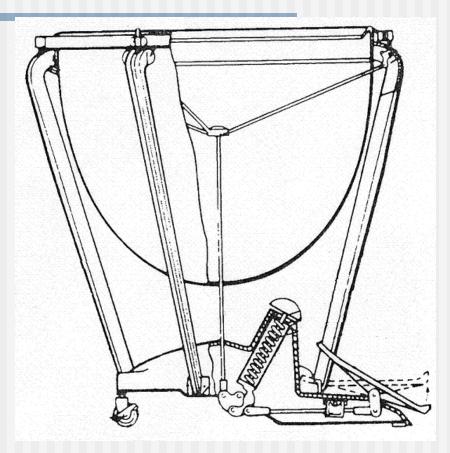
 Hammered Copper

 Darker, more focused sound

 Fiberglass
 - Painted a copper color, satin finish
 - Good sound

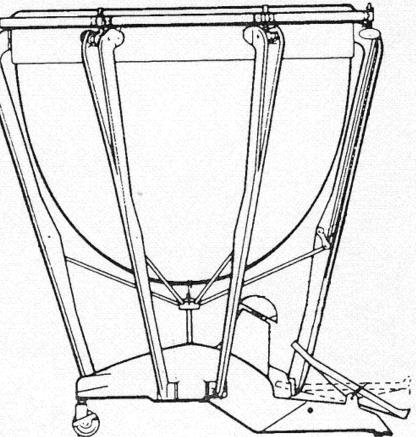
Internal Linkage

Linkage and spider are inside bowl.



External Linkage

Linkage and spider outside bowl, partly hidden in the struts. Nothing inside the bowl.



Timpani

- Mallets
 - General (Medium felt)
 - Soft (Soft felt)
 - Staccato (Hard felt)
- Grip
 - German (Like matched grip for snare drum)
 - French (Wrist turned so that thumb is on top)

Timpani

- Striking area
- Stroke
- Rolls
- Dampening
- Tuning
- Balancing a head and pedal

Mallet Percussion



Chimes Marimba Xylophone Vibes Bells

Concert Frame or Field Cart

Mallet Keyboard Training Camp

Rosewood Bar

- Grown in Belize, Central America
- Selected for tone and resonance
- Preferred professional bar material
- For Marimbas and Xylophones
- Mellow, focused, full bodied tone
- Weather affects rosewood
- More likely to crack

Mallet Keyboard Training Camp

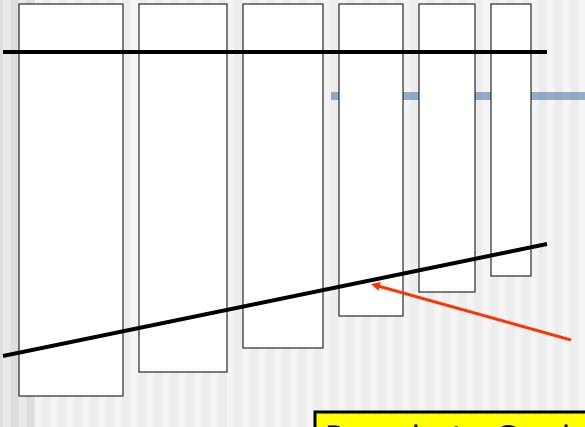
- Aluminum Bar
 - Made from extruded aluminum
 - Pro models have a radius on their edge
 - Preferred professional bar material
 - For Vibraphones
 - Mellow tone
 - Anodized in silver or gold
 - Graduated & non-graduated bars
 - Only played with yarn / cord mallets

Mallet Keyboard Training Camp

Steel Bar

- Made from extruded heat treated steel
- Special formula
- For orchestra bells only
- Bright piercing tone
- Polished and lacquered
- Non-graduated bars
- Only played with hard rubber, brass or synthetic mallets

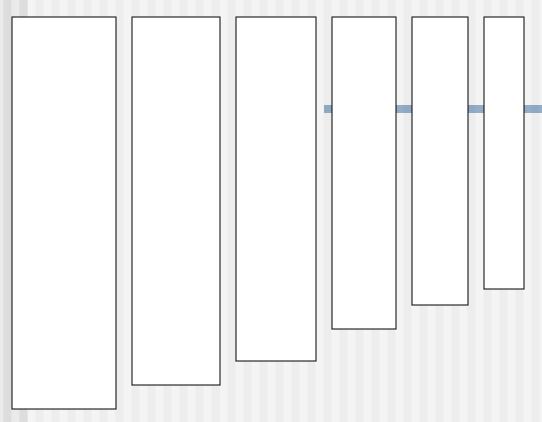
Nodal Points



The nodal point is the area of least resonance and where the bar is dilled for the bar cord to pass through to suspend the bar on the rails.

Parachute Cord

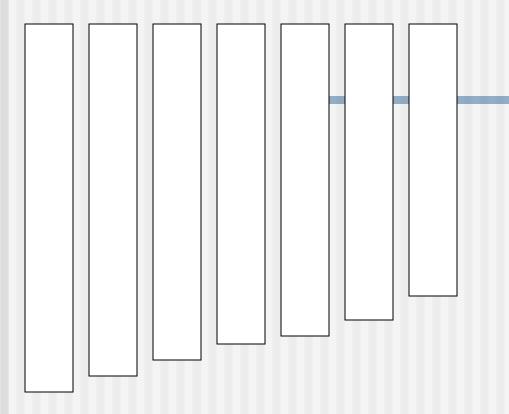
Graduated Bars



Graduated bars are wide on the low end, gradually becoming narrower as the bar length and pitch goes high.

Value of graduated bars – full deep bodied tone.

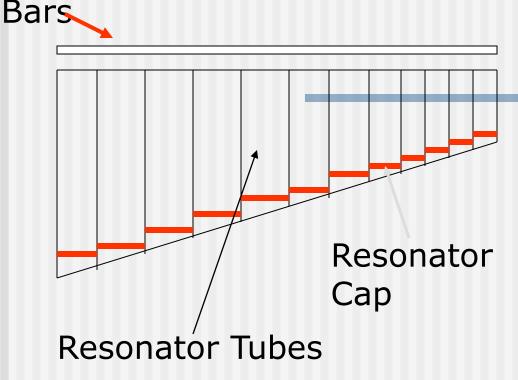
Non-Graduated Bars



Non-graduated bars are standard on xylos & bells.

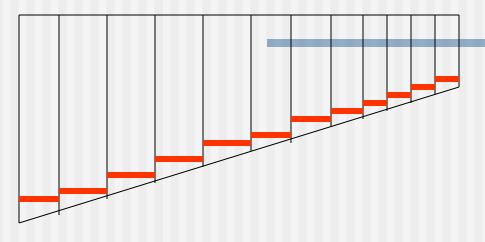
On marimbas & vibes they are an economy feature. Sound is less full than a graduated bar, especially on the low end.

Mallet Instrument Resonators



Aluminum tubes that hang vertically underneath the bars. Each tube is tuned to the bar above it by placement of a cap inside the tube that optimizes the resonance and acts like an amplifier.

Straight In-Line Resonators

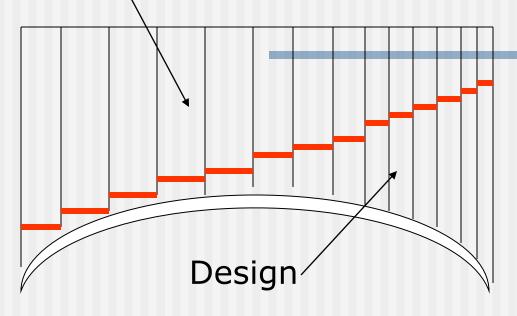


Standard resonator design. The longer the resonator tube – the deep the pitch and longer the tone.

All natural note bars have In-Line Resonators


Arched Resonators

Functional



Arched resonators are for cosmetics only. Resonator caps are still set in-line. Only on the sharp scale of specific mallet instruments.


Musser Mallet Percussion



Bell Stand Options



Marimba on Field Cart







Suspended Cymbal Stand

Cymbal Cradle

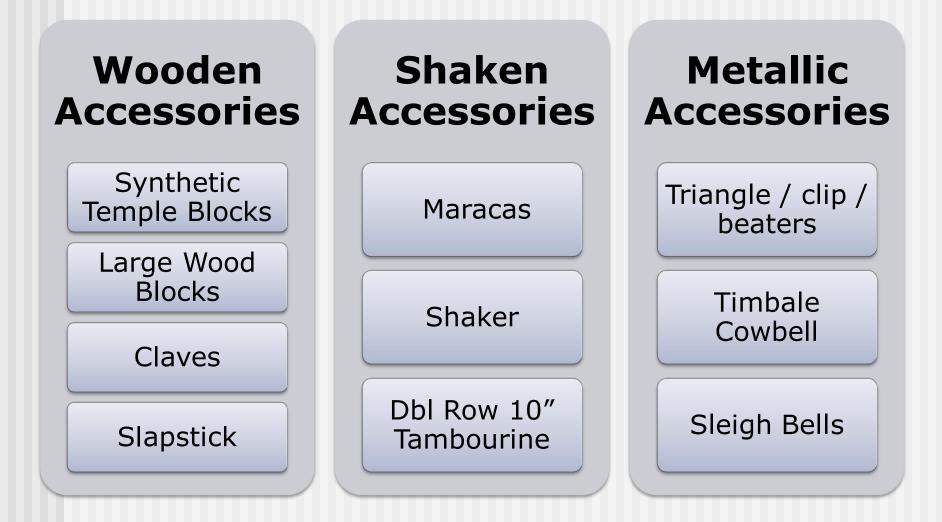
Soft Yellow Yarn Mallets Chimes 1.5 Oct. Brass

> Rawhide Chime Mallets

Vibraphone 3 Oct. Silver

Fiberglass Handle Medium Cord Mallets

Fiberglass Handle Soft Cord Mallets



High School



High School

Marimba 4.3 Oct. Kelon

> Yarn Marimba Mallets (set of 4)

> > Marimba Cover

Cord Vibes Mallets (set of 4)

Vibraphone

3 Oct. Silver

Vibe Cover

Chimes 1.5 Oct.

Rawhide Chime Mallets

Chime Cover

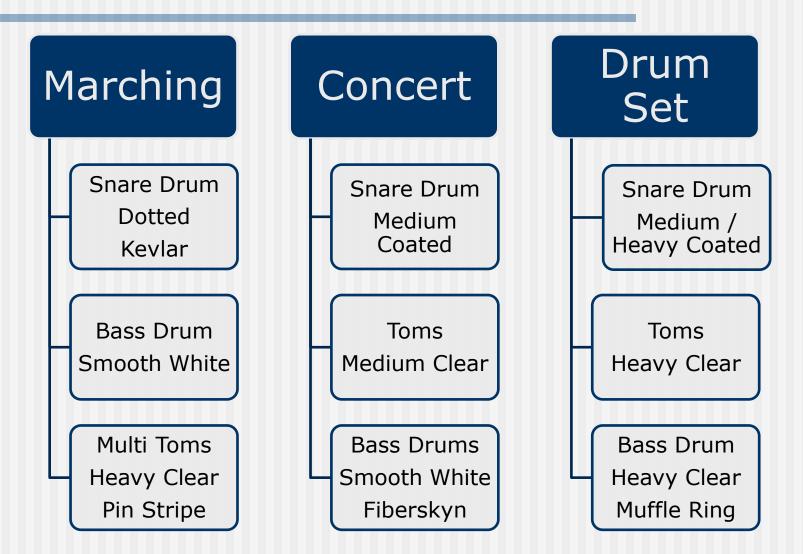
High School

Xylophone 3.5 Oct.	Timpani Copper	Concert Toms Set of 4 (Mid)	
Hard Gray Rubber Mallets	Set of 4 Timpani mallets	Timbales w/ Stand	
Full Padded Cover	Padded Covers	Bongos w/ Stand	

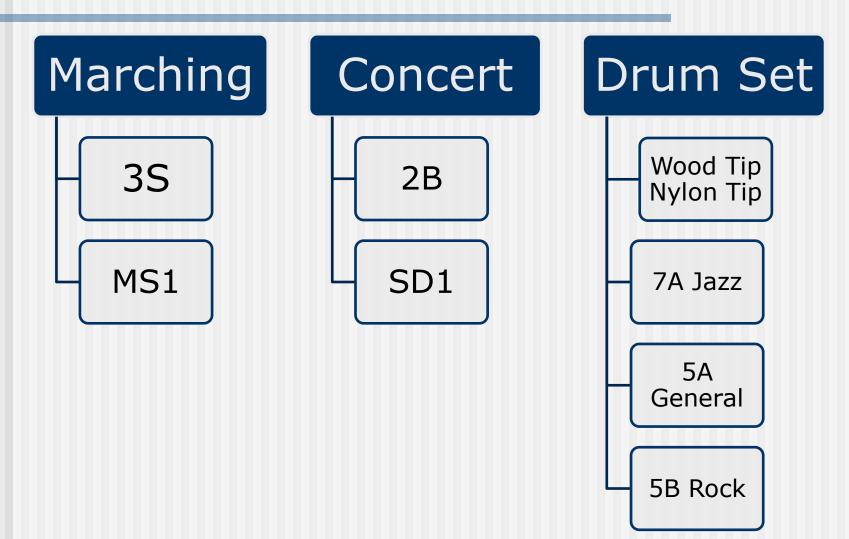
Recreational Percussion

- Hand Drums
- Shaken / Wooden / Metallic
- Kitchen / Garage Drums
- Fun For everyone Interactive
- Therapeutic Health / Stress / Team Building
- Drum Circles

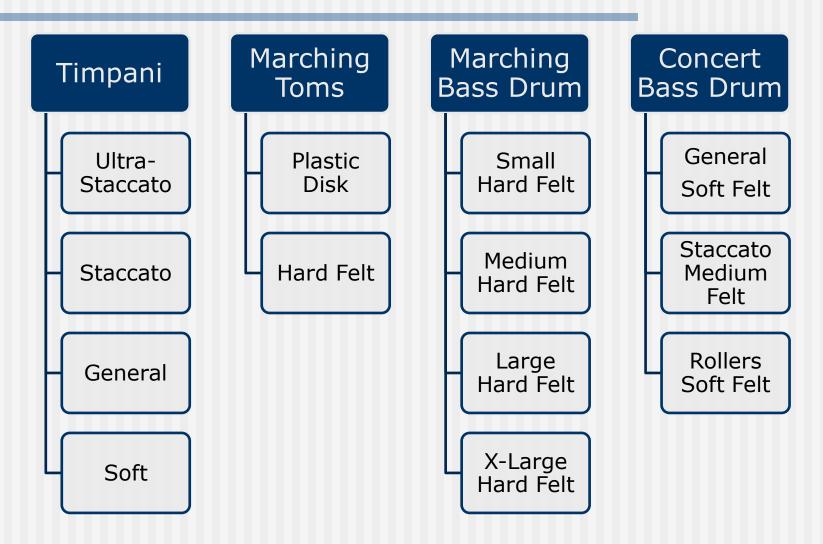
Drumheads



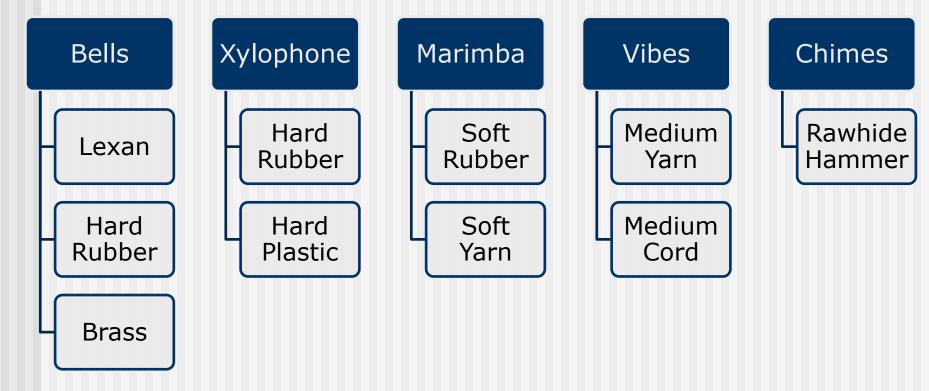
Drumsticks



Drum Mallets



Mallet Keyboard Mallets



Keyboard Mallets handles made of Rattan, Birch, & Fiberglass

Percussion Accessories

Tambourine	Triangles	Temple Blocks	Wood Blocks	Cow Bells
Whistles	Castanets	Sleigh Bells	Maracas	Shakers
Claves	Ratchet	Slap Stick	Guiro	Cabasa
Trap Tables	Drum Keys	Vibraslap	Cymbal Sleeve	Felt Washers

Thank You

Jim Catalano

Jcatalano@ludwig-drums.com